
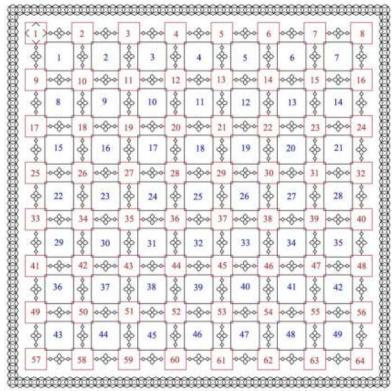
## TINY TREASURES' Square - Part 7






Square Pattern Layout

Design area: 15.29 x 15.29 inches

Material: Zweigart 28 count evenweave or 14 count Aida, 22 x 22 inches

64 Flower motifs 49 Pattern Blocks 112 Mini links Border = 226 Tiny Treasures

Each flower can be a different colour Each pattern block can be a different colour



## 'Tiny Treasures' Square Design Part 7

Design area: 15.29 x 15.29 inches

Stitches: 214 x 214

**Material:** 

Zweigart 28 count evenweave or 14

count Aida, 22 x 22 inches

If 25 count Lugana is used: 24 x 24

inches

## Stitches used:

Back stitch, one strand of floss Cross stitch two strands of floss Evenweave: stitches are worked over 2 threads unless the pattern indicates otherwise.

Cross stitch: stitches are worked over two threads or one block unless the pattern indicates otherwise.

## 1. Work Part 7 as follows:


Finish off any patterns from previous parts.


Add beads after the whole embroidery has been completed.

I hope you enjoy reading the information and working the design.

If you have any queries please contact: lizalmond@blackworkjourney.co.uk

Part 7 Square design Embroidery





Part 7 Extract from Embroidery

